145 E SERVICE RD

STATEN ISLAND, NY

Features

Availability
Ceiling Height
Parking

 $55,000 \pm SF$ Approx 29 FT 542 Spaces

145 E Service Road is located on Route 440 (West Shore Expressway), a few miles from the intersection of Route 440 and the Staten Island Expressway (I-278). This property boasts great visibility and access from Route 440 with approximately a 98k average daily traffic count.

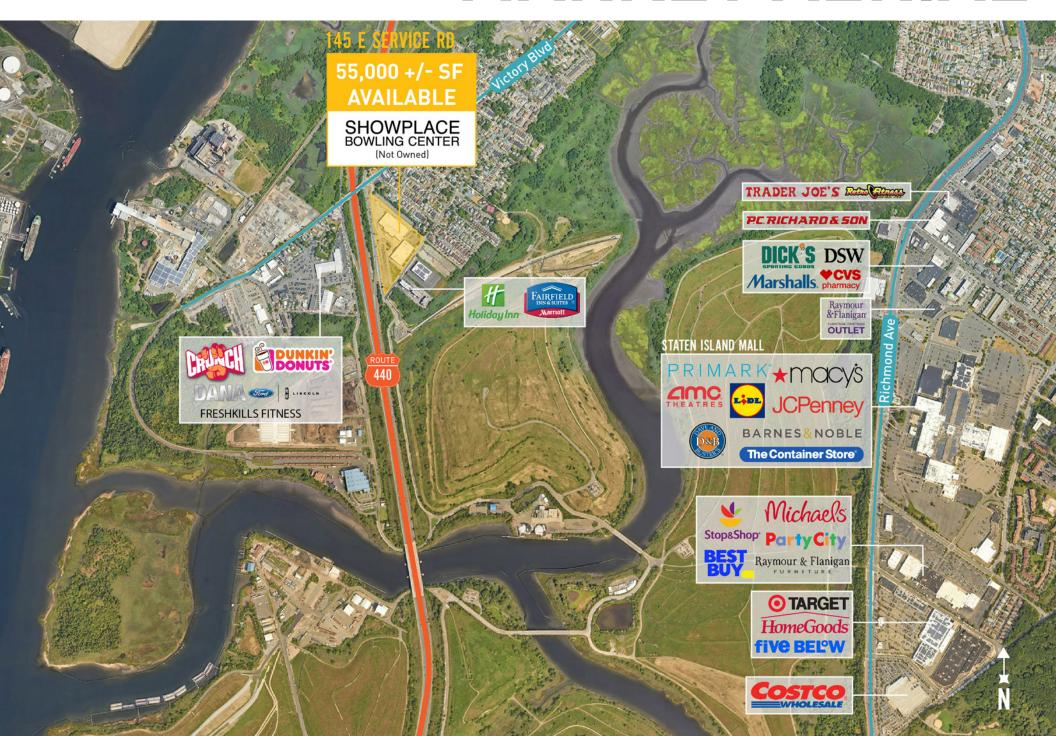
LEASINGCONTACT

Karalynn Holbrook Director, Leasing kholbrook@acadiarealty.com 914.288.8118



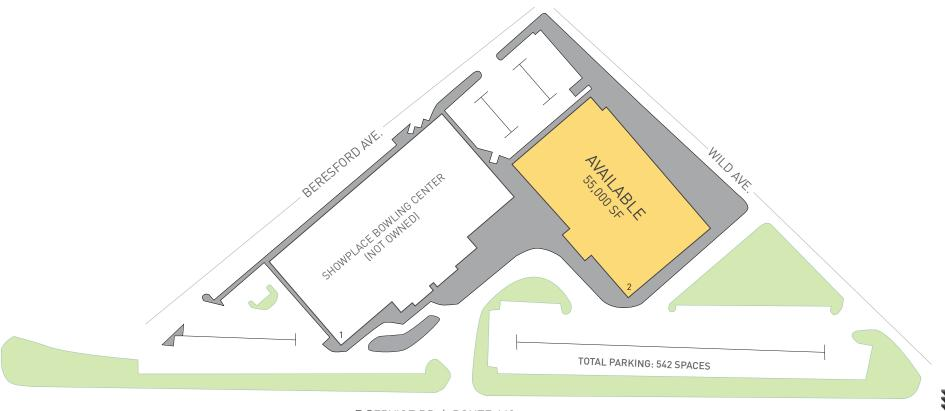


MARKET AERIAL





SITE PLAN



E.SERVICE RD | ROUTE 440

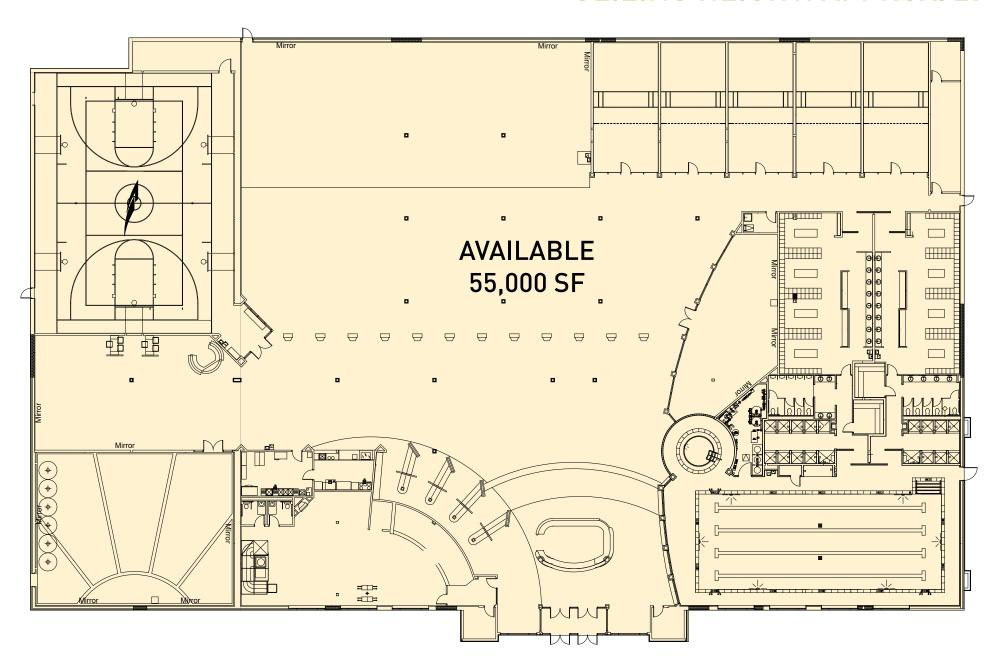
3

т	N	Δ	N	т	D	\cap	C	С
	ΙN	IA	ΙN		$-\Gamma \Lambda$	U	\cup	Г

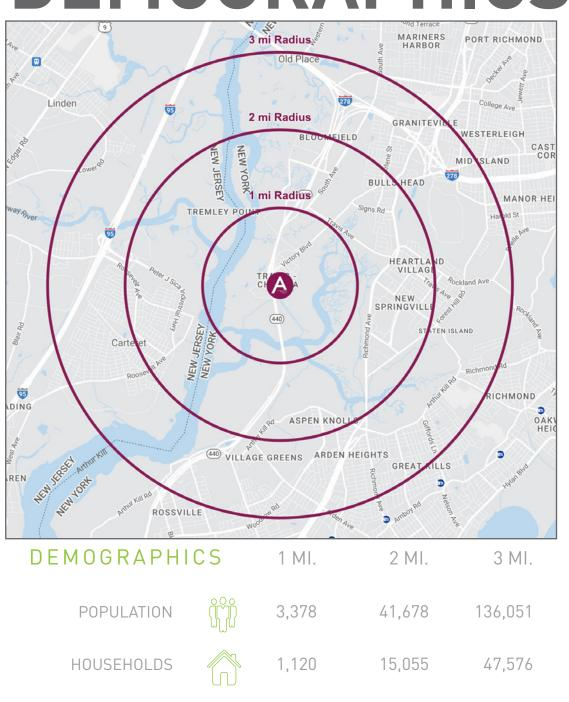
1	Showplace	Bowling	Center	Inot owned)	N.	1
- 1	. Dilovvptace	DOVVIIII	OCITECT	(IIOC OVVIICU]	1 1/	,

FLOOR PLAN

CEILING HEIGHT: APPROX. 29'



DEMOGRAPHICS



\$115,296

\$112,347

\$115,339

AVERAGE HHI